West Texas A&M University **Advising Services Degree Checklist** 2021-2022

(For assistance completing this form, contact Advising Services at 806-651-5300)

| MID. DAIE | NAME: | WT ID: | DATE: |
|-----------|-------|--------|-------|
|-----------|-------|--------|-------|

Biology Department of Life, Earth and Environmental Sciences - NSB 348A 651-2570

| CORE CURRICULUM COURSES: 42 HOURS + | | | |
|--|---------|------|-----------|
| Specific course(s) required for this major are listed in the next section. | HRS | s FI | PC |
| Communication (Core 10) | | | = |
| ENGL 1301 Introduction to Academic Writing and Argumentation | 3 | | |
| COMM 1315, 1318, or 1321 | 3 | | |
| Mathematics (Core 20) | | | |
| See University Core Requirements below | (3) | | |
| Life and Physical Sciences (Core 30) | | | |
| See University Core Requirements below | (6) | | |
| Language, Philosophy and Culture (Core 40) | r 1 | | |
| ANTH 2351, ENGL 2321*, 2326*, 2331*, 2341*, 2343*; HIST 2311, 2323, 2372; MCOM 1307; PHIL 1301, 2374; SPAN 2311*, 2312*/**, 2313*, 2315*, or 2371 | 3 | | |
| ARTS 1301, 1303, 1304; DANC 2303; MUSI 1306, 1307, | | | |
| 1310; or THRE 1310 Choose 1 | 3 | | |
| American History (Core 60) HIST 1301, 1302, 2301, 2381, 2382 Choose 2 | 6 | | |
| Government/Political Science (Core 70) | | | |
| POSC 2305 and 2306 | 6 | | |
| Social and Behavioral Sciences (Core 80) | | | |
| AGBE 2317*; COMM 2377; CRIJ 1301; ECON 2301, 2302; PSYC 2301; SOCI 1301 Choose 1 | 3 | | |
| Component Area Option (Core 90) | | | |
| See University Core Requirements below | (6) | | |
| BIOLOGY MAJOR REQUIREMENTS: 51-63 HOURS | | | |
| A grade of "C" or better must be earned in all courses require | d for m | ajor | |
| UNIVERSITY CORE REQUIREMENTS: 15 HOURS • | d for m | ajor | . |
| | d for m | ajor | '. |
| UNIVERSITY CORE REQUIREMENTS: 15 HOURS ◆ CORE 20 MATH 1314*, 1316*, or 2412*[3] CORE 30 BIOL 1406[3] and 1407*[3] or FPC | | ajor | |
| UNIVERSITY CORE REQUIREMENTS: 15 HOURS ◆ CORE 20 MATH 1314*, 1316*, or 2412*[3] FPC CORE 30 BIOL 1406[3] and 1407*[3] | 3 | ajor | |
| UNIVERSITY CORE REQUIREMENTS: 15 HOURS ◆ CORE 20 MATH 1314*, 1316*, or 2412*[3] CORE 30 BIOL 1406[3] and 1407*[3] or BIOL 1411[3] and 1413[3] CORE 90 ENGL 1302* Research and Rhetoric or ENGL 2311* Introduction to Professional and Technical Communication CORE 90 BIOL 1406L[1] and 1407L[1] OR 1411L[1] and 1413L[1]; and Fourth hour from MATH 2412[1], additional lab hour from | 3 | ajor | |
| UNIVERSITY CORE REQUIREMENTS: 15 HOURS ◆ CORE 20 MATH 1314*, 1316*, or 2412*[3] CORE 30 BIOL 1406[3] and 1407*[3] or BIOL 1411[3] and 1413[3] CORE 90 ENGL 1302* Research and Rhetoric or ENGL 2311* Introduction to Professional and Technical Communication CORE 90 BIOL 1406L[1] and 1407L[1] OR 1411L[1] and 1413L[1]; and | 3 6 3 | ajor | |
| UNIVERSITY CORE REQUIREMENTS: 15 HOURS ◆ CORE 20 MATH 1314*, 1316*, or 2412*[3] FPC GORE 30 BIOL 1406[3] and 1407*[3] or BIOL 1411[3] and 1413[3] CORE 90 ENGL 1302* Research and Rhetoric or ENGL 2311* Introduction to Professional and Technical Communication CORE 90 BIOL 1406L[1] and 1407L[1] OR 1411L[1] and 1413L[1]; and Fourth hour from MATH 2412[1], additional lab hour from Life & Physical Sciences, or IDS 1071 BIOLOGY ELECTIVES: 20-28 HOURS—SEE NOTE Take six biology courses (2000, 3000 or 4000 level) of which fi | 3 6 3 | ajor | |
| UNIVERSITY CORE REQUIREMENTS: 15 HOURS ◆ CORE 20 MATH 1314*, 1316*, or 2412*[3] FPC CORE 30 BIOL 1406[3] and 1407*[3] or BIOL 1411[3] and 1413[3] CORE 90 ENGL 1302* Research and Rhetoric or ENGL 2311* Introduction to Professional and Technical Communication CORE 90 BIOL 1406L[1] and 1407L[1] OR 1411L[1] and 1413L[1]; and Fourth hour from MATH 2412[1], additional lab hour from Life & Physical Sciences, or IDS 1071 BIOLOGY ELECTIVES: 20-28 HOURS—SEE NOTE Take six biology courses (2000, 3000 or 4000 level) of which firmust include laboratories. | 3 6 3 | ajor | |
| UNIVERSITY CORE REQUIREMENTS: 15 HOURS ◆ CORE 20 MATH 1314*, 1316*, or 2412*[3] FPC CORE 30 BIOL 1406[3] and 1407*[3] OR BIOL 1411[3] and 1413[3] CORE 90 ENGL 1302* Research and Rhetoric or ENGL 2311* Introduction to Professional and Technical Communication CORE 90 BIOL 1406L[1] and 1407L[1] OR 1411L[1] and 1413L[1]; and Fourth hour from MATH 2412[1], additional lab hour from Life & Physical Sciences, or IDS 1071 BIOLOGY ELECTIVES: 20-28 HOURS—SEE NOTE Take six biology courses (2000, 3000 or 4000 level) of which fimust include laboratories. BIOLOGY ELECTIVE WITH LAB | 3 6 3 | ajor | |
| UNIVERSITY CORE REQUIREMENTS: 15 HOURS ◆ CORE 20 MATH 1314*, 1316*, or 2412*[3] FPC CORE 30 BIOL 1406[3] and 1407*[3] or BIOL 1411[3] and 1413[3] CORE 90 ENGL 1302* Research and Rhetoric or ENGL 2311* Introduction to Professional and Technical Communication CORE 90 BIOL 1406L[1] and 1407L[1] OR 1411L[1] and 1413L[1]; and Fourth hour from MATH 2412[1], additional lab hour from Life & Physical Sciences, or IDS 1071 BIOLOGY ELECTIVES: 20-28 HOURS—SEE NOTE Take six biology courses (2000, 3000 or 4000 level) of which fimust include laboratories. BIOLOGY ELECTIVE WITH LAB BIOLOGY ELECTIVE WITH LAB | 3 6 3 | ajor | |
| UNIVERSITY CORE REQUIREMENTS: 15 HOURS ◆ CORE 20 MATH 1314*, 1316*, or 2412*[3] FPC GORE 30 BIOL 1406[3] and 1407*[3] OR BIOL 1411[3] and 1413[3] CORE 90 ENGL 1302* Research and Rhetoric OR ENGL 2311* Introduction to Professional and Technical Communication CORE 90 BIOL 1406L[1] and 1407L[1] OR 1411L[1] and 1413L[1]; and Fourth hour from MATH 2412[1], additional lab hour from Life & Physical Sciences, or IDS 1071 BIOLOGY ELECTIVES: 20-28 HOURS—SEE NOTE Take six biology courses (2000, 3000 or 4000 level) of which fimust include laboratories. BIOLOGY ELECTIVE WITH LAB BIOLOGY ELECTIVE WITH LAB | 3 6 3 | ajor | |

Bachelor of Arts Degree* BA.BIOL** (102)

| ADDITIONAL MAJOR REQUIREMENTS: 16-20 HOURS | | | |
|---|-------|------|---|
| CHEM 1411*, 1411L Chemistry I FPC | 4 | | |
| CHEM 1412*, 1412L Chemistry II FPC | 4 | | |
| GEOL 1403, 1403L Physical Geology AND GEOL 1404, 1404L Historical Geology OR PHYS 1401*, 1401L General Physics I AND PHYS 1402*, 1402L General Physics II | 8 | | |
| Take one of the following (if not taken for University Core): MATH 1316* Plane Trigonometry MATH 1342 Elementary Statistical Methods MATH 2412* Pre-Calculus MATH 3360* Statistical Methods | 0-4 | | |
| ADVANCED ELECTIVES—SEE NOTE | _ | • | |
| ADVANCED ELECTIVES (Courses must be at 3000- or 4000-level) Additional advanced hours to provide a minimum of 39 hours selected from biology, chemistry, biotechnology, environmental science, geology, mathematics or physics. (NOTE: Advanced hours taken for Biology Electives count towards these 39 hours.) | | | |
| BACHELOR OF ARTS REQUIREMENTS: 12 HRS*** | рс ОР | TIOI | 4 |
| Six hours of foreign language. | (6-8) | | |
| Six hours chosen from art, English, history, modern languages, music, philosophy and theatre. | | | |
| ELECTIVES—SEE NOTE | | | |
| ELECTIVES As needed to provide a total of 120 hours. | | | |
| MINIMUM HOURS REQUIRED TO COMPLETE DEGREE*** | | | |
| ◆ NOTE: The core curriculum must total exactly 42 hours; excess moved to the major as an elective or a major requirement and stay. | | | |

- moved to the major as an elective or a major requirement and stay within the 120hour requirement or approved total submitted to the Coordinating Board for degree
- ** Indicates prerequisites—see catalog for more information.

 ** Or an equivalent course (second year, second semester) in a foreign language. *** Bachelor of arts degree may require additional hours (compared to a bachelor of science) to complete.

NOTE: At least 36 hours of advanced work (3000- or 4000-level courses) for which tuition is paid must be earned at WTAMU. A maximum of six semester hours in religion (RELI) and six semester hours in physical education (PHED) courses can count toward a baccalaureate degree.

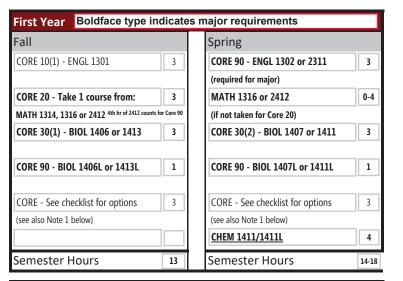
NOTE: This is NOT a degree plan. All undergraduate students must request an official degree plan from their academic dean's office by the time they have completed 30 credit hours.

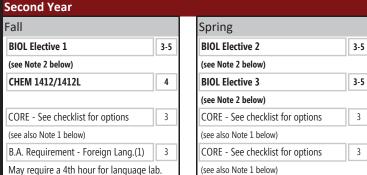
WTAMU ADVISING SERVICES 2021-2022 Curriculum Guide

Major Code: 102

Semester Hours

Major: Biology, B.A.





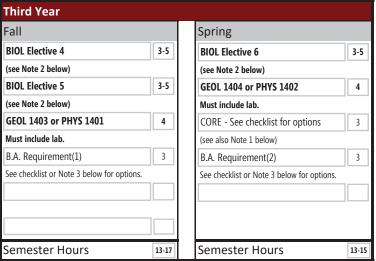
13-15

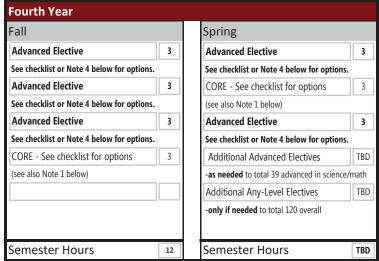
B.A. Requirement - Foreign Lang.(2)

May require a 4th hour for language lab.

15-19

Semester Hours





Degree Total Hours 120

DISCLAIMER: This curriculum guide should be used in conjunction with the corresponding degree checklist for general planning purposes only. The degree checklist (later a student's official degree plan) should be referred to as the comprehensive list of all courses required for the degree. An official degree plan is required after completing 30 hours. Students should always seek the advice of their academic adviser before scheduling classes.

Identified Marketable Skills:

Top 3 Local Employers or Industries/Professional Programs/Possible Career Opportunities

Prerequisites/Important Sequences/Other degree Notes:

Note 1 - CORE: Biology majors are required to take specific courses for Core 20, Core 30, and Core 90. For all other core categories, they may select from any available options (see degree checklist). Apart from the major-specific core requirements, there is no set order in which core courses must be taken.

Note 2 - BIOL Electives: Take six biology courses (2000-, 3000- or 4000-level) of which five must include laboratories.

Note 3 - B.A. Requirement: Take six hours selected from art, English, history, modern languages, music, philosophy and theatre (in addition to the six hours of foreign language.

Note 4 - Advanced Electives: Additional advanced hours (3000- or 4000-level) to provide a minimum of 39 hours selected from biology, chemistry, biotechnology, environmental science, geology, mathematics or physics. The hours required for individual courses may range from 1-6 depending upon the courses selected. Advanced hours taken for BIOL Electives count towards these 39 hours.